

ISSN 2413-5453 Volume 2 (2015) 119-125 New, Renewable Energy and Energy Conservation Conference and Exhibition (The 3rd Indonesia EBTKE-ConEx, 2014)

The Utilization of *Metroxylon sago* Dregs for Eco-friendly Bioethanol Stove in Papua, Indonesia

I Made Kartika Dhiputra^a, Numberi Johni Jonatan^a*

^aFlame and Combustion Research Group, Laboratory of Thermodynamics, Faculty of Engineering, University of Indonesia.

Abstract

Indonesia's dependency on fossil energy is relatively high; approximately 55 % fuel oil that comes from fossil is used in the household sector. The increasing of energy demand is not supported by the energy availability. This issue prompted the government of Indonesia to develop a diverse, cheaper, renewable, sustainable and eco-friendly alternative energy and to create an independent management which ensures the availability of energy to people in remote area. Among other possible solution, production of bioethanol from *Metroxylon sago* dregs as alternative energy resources is considered as the most feasible solution. Indonesia has $\pm 1,250,000$ billion ha of sago plantation and in Papua there is $\pm 1,200,000$ billion ha of land with sago potential, of which only 56 % is used. Research methods include fermentation of sago dregs are viable as a source of fuel bioethanol because it still contains 82.4 % vol. of carbohydrate component. Measurement of flame temperature on bioethanol burner with ethanol content of 60 to 95 % is strongly influenced by these parameters: turbulence, temperature, mixing time and the rest of the air-fuel flow.

Keywords: bioethanol; flame characteristics; Metroxylon sago dregs

Nomenclature	
Α	= Area flame (m^2)
BL	= Burning load (kW/m^2)
HV	= Heating value (joule/kg)
ṁ _f	= Fuel mass flow (kg/s)
$C_6H_{10}O_5$	= Carbohydrate
H ₂ O	= Water
$C_6H_{12}O_6$	= Glucose
C ₂ H ₅ OH	= Ethanol

* Corresponding author. Tel: 021 727 0032; or HP: 0 828 266 036, fax: 021 727 0033

E-mail address: dhiputra_made@yahoo.com

ISSN 2413-5453 © 2015 The Authors. Published by KnowledgeE Publishing Services. This is an open access article under the CC BY-NC-ND license (http://creativecommons.org/licenses/by-nc-nd/4.0) Selection and peer-review under responsibility of the Scientific Committee of The 3rd Indonesia EBTKE ConEx 2014. DOI http://dx.doi.org/10.18502/ken.v2i2.366

1. Introduction

Metroxylon sago is one of Indonesia's native plants that can be used as energy source to produce bioethanol, which can be mixed with fuel oil and, in certain circumstances, can be used directly – without prior mixing with other fuel – as fuel in stoves for domestic use in rural area which is unreachable by the distribution of fuel oil. The example of such area is Papua, the easternmost province of Indonesia. As a province, Papua, consisting of 28 regencies and one city, is astronomically located at $2^{\circ} 25' - 9^{\circ}$ SL and $134^{\circ} - 141^{\circ}$ EL with a total area of 317.062 km² or about 22.08 % of Indonesia's total area (BPS Papua Province, 2013). This province has a population of 2,097,482 people and the population growth rate of 2.53 % to 5.54 %. Topographic distribution of the population in Papua is uneven, making it difficult to build infrastructure to support activities of the community.

As an example, because of the geographical obstacle, it is extremely hard to distribute Pertamina fuel oil by land, sea and air from fuel depots in Jayapura and Sorong. Renewable energy developmentcanbe viewed as a solution in such areas according topotentialbiofuel resources, especiallybioethanol. This study is also in accordance with the national policy of Indonesia's government in addressing the energy crisis: Presidential instruction No. 1 issued in 2006 regarding the provision and use of biofuel, Presidential regulation No. 5 issued in 2006 regarding the national energy policy, as well as Presidential decree No.10 issued in 2006 on the national team for the development of biofuel to accelerate poverty reduction and unemployment. Indonesia has $\pm 1,250,000$ billion ha of sago plantation and in Papua there is $\pm 1,200,000$ billion ha of land with sago potential.

Country	Natural sago (ha)	Sago	Indonesia's	Natural sa	go Cultivation	of
		cultivation (ha)	Island	(ha)	sago	
					(Ha)	
Indonesia	1,250,000	148,000	Papua	1,200,000	14,000	
Papua New Guinea	1,000,000	20,000	Maluku	500,000	10,000	
Malaysia		45,000	Celebes		30,000	
Thailand		3,000	Borneo		20,000	
The Philippines		3,000	Sumatra		50,000	
Other countries		5,000	Mentawai		20,000	
Total	2,250,000	224,000	Total	1,250,000	148,000	

Table.1 Area of sago plantation in the world.

Source: Freddy Numberi, 2010.

2. Material and method

Based on a literature study of the road map, the planned research can be described in Figure 1.

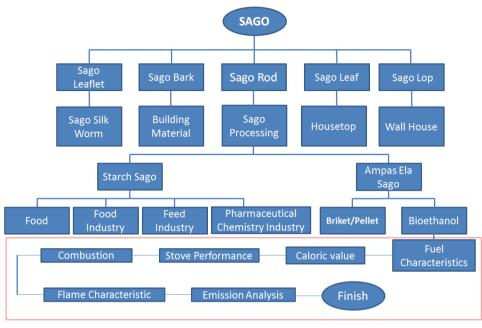


Figure 1. Road map research.

2.1. Physical pre-treatment.

Pre-treatment process is done through some series of physical-mechanical methods. The steps in the research process are acquiring the sago dregs from the community of sago industry, drying with sunlight for three days, and cutting of dried sago dregs. The term pre-treatment in this case is the separation process of lignocellulose by means of physical-mechanical methods, which use cutter mill and hammer mill for smoothing sago dregs, to get smoother dregs that can pass a series of filtration with certain mesh requirement. The sizes of mesh that is used in this process are 60; 100 and 150, which are used gradually from the less smooth to which that results into powder-like dregs. The dregs are then analysed by using proximate analysis and photo of SEM EDS.



Figure 2. Mechanical pre-treatments on the waste of dregs sago passed 150 mesh.

2.2. Characterization

Scanning by using Electron EDX microscopic is done to observe the structure of the hydrocarbon component of ordinary Papuan sago dregs in the conversion to bioethanol.

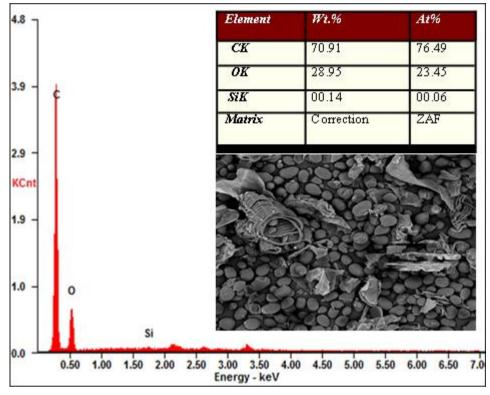


Figure 3. The forms of characterization sago dregs.

The results from scanning electron microscopic (SEM EDX) analysis showed that 76.49 % of sago dregs is structural carbon, that can be converted into bioethanol. That percentage consists of fibre, glycerol and also lignocellulose that contain much cellulose and sago starch.

Characterization of sago dregs showed that the content of cellulose and carbohydrates can be optimally used as an energy source in bioethanol.

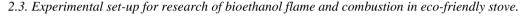
Physical colour	Brownish		
Test Parameters	Percentage Composition		
water content	16.3 %		
Ash	0.50 %		
Protein	0.80 %		
fat	0.01 %		
Carbohydrate	82.4 %		
crude fibres	1.67 %		

Table 2. Composition sago dregs

The characterization results showed that the sago dregs contained 82.4 % carbohydrate sago, implicating that it is feasible to process sago dregs into bioethanol. Sago dregs are hydrolysed into glucose by *alpha-amylase* and *amyglukosa* enzyme. After that, the glucose is fermented by yeast (*Saccharomyces*) to produce ethanol. These following reactions show the production of bioethanol from sago dregs.

(C ₆ H ₁₀ O ₅)	+	H ₂ O	a – Amylase	2C ₆ H ₁₂ O ₆
sago dregs		water	→	glucose
C ₆ H ₁₂ O ₆ glucose	Saccharomyces \rightarrow	C2H5OH ethano		2CO ₂

(1)



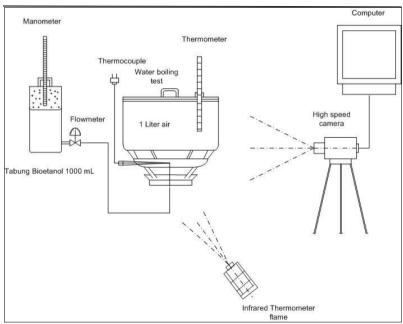


Figure 5. Experimental set-up research fireflame.

Experimental characteristics of flame on a bioethanol stove was done at Laboratory of Thermodynamics, Department of Mechanical Engineering, Faculty of Engineering, University of Indonesia using a bioethanol stove and ethanol with concentration of 60 % to 90 %. The objective is to observe the flame stability phenomena. Experiments carried out by setting the flow rate of fuel was measured by flow meter. Burning Load (BL) is calculated by using the following equation.

$$BL = \frac{m \times HV}{A} \tag{2}$$

Page | 123

In equation 2, BL is the load of combustion 1.1. [kW/, A is total burner cross-sectional area $[m^2]$ and HV is the calorific value of the fuel [Joule / kg]. The flame stability was captured by using a high speed camera and infrared thermometer that were connected to the computer to measure the temperature on the surface. The length of flame was also measured using a steel bar as a reference comparison. Flame temperature measurement was also performed by using a type K thermocouple. The flame stability, as a function of flow rate of air and fuel was measured by infrared thermometer, while the flow rate of fuel in the fuel pipe system was measured by flow meter.

3. Results and discussion




Figure 6. The phenomena of bioethanol fire flame of sago dregs.

Based on the experiment of the characteristics of the pre-heating zone of bioethanol, the start-up occurred in 60 s, before it produced a stable flame for 300 s. The characteristics of flame depend on the variety of the burning load and the evaporation time of fuel in order to produce the 'flame jet' phenomena on the stove

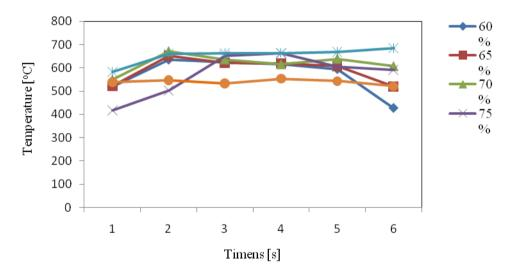


Figure 7. Characteristics of bioethanol flame dregs sago.

4. Conclusion

The experiment produced a luminous flame from bioethanol burning with a concentration of 80 % produced the most stable flame and the diffusion flame characteristics of jet flame, which came out from each hole, is very homogenous.

References

[1] Department of Energy and bio -fuel mineral resources. The collections of rules about vegetable fuel program; 2006.

- [2] Chen, J. X.F. Peng, Z. L. yamg, J. Cheng. Characteristics of liquid ethanol diffusion flame nozzle tube mini. Tsinghua University, Beijing, China; 2008.
- [3] Flach, M. Sago metroxylon Rottb. IPGRI. Rome; 1997.
- [4] Haška, N. Sago utilization potential and opportunities for food ingredients, raw energy and national industri.seminar sago in prospects of national food security and energy. University Club Yogyakarta; 22 November 2008.
- [5] Dhiputra I Made Kartika, MahandariCokordaPrapti, SitinjakAmriParlindungan, SugiartoBambang. Effect of material of flame hold ring in flame lift-up phenomena. Flame and combustion research group, Laboratory of Thermodynamics, Department of Mechanical Engineering, Faculty of Engineering, University of Indonesia. Journal of mechanical engineering; 2012.
- [6] Dhiputra I Made Kartika, &NumberiJohniJonatan. Physical-chemical characteristics of sago dregs as bioethanol fuel. Laboratory of Thermodynamics, Department of Mechanical Engineering, Faculty of Engineering University of Indonesia. Journal SNF LIPI Serpong; 2013.
- [7] Kasper, T.S., P. Osswald, M. Kamphus. K. Kohse-Höinghaus. Ethanol flame structure investigated by molecular beam mass spectrometry. Universität Bielefeld, Universitatsstrasse, Germany; 2006.
- [8] Numberi, F. Potencial sago is neglected. The popular science bhuana. Jakarta; 2010.